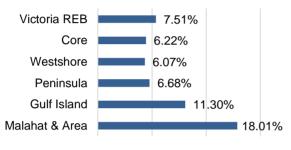
# **VICTORIA MONTHLY REAL ESTATE MARKET STATISTICS** FOR MORE INFO CALL KAREN DINNIE-SMYTH 250-655-0608

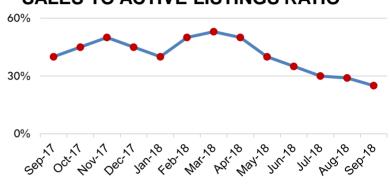
#### AVERAGE SALE PRICE \$920,825 \$937,459 \$884,196 \$586,629 <sup>\$606,873</sup> \$546,834 \$484,162 <sub>\$465,673</sub> \$488,348 SINGLE FAMILY- GREATER VICTORIA CONDOS **TOWNHOUSES** ■Sep-18 ■ Aug-18 Sep-17

#### **HOME PRICE INDEX**

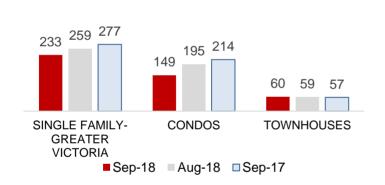


% Difference of HPI for Single Family -ALL Sep' 17- Sep 18'

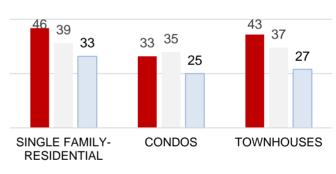
#### SALES TO ACTIVE LISTINGS RATIO\*



### **UNITS SOLD**

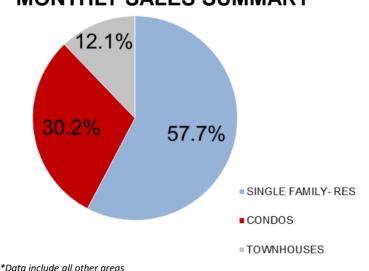


# **DAYS TO SELL\***



■Sep-18 ■ Aug-18 ■ Sep-17

# **MONTHLY SALES SUMMARY\***



REGION DISTRICT	UNITS		
Victoria	31	59	12
Victoria West	2	7	0
Oak Bay	10	3	0
Esquimalt	5	10	5
View Royal	9	0	2
Saanich East	46	17	10
Saanich West	20	10	7
Central Saanich	13	4	0
North Saanich	7	1	0
Sidney	9	8	2
Highlands	4	0	0
Colwood	16	3	2
Langford	30	16	16
Metchosin	1	0	0
Sooke	21	1	0
Waterfront (all districts)	9	10	2
Total Other Areas	52	0	2
	285	149	60

"This representation is based in whole or in part on data generated by the Victoria Real Estate Board which assumes no reliability for its accuracy"



250,655,0608

